RESEARCH

Open Access



Differences in assistive technology installed for people with dementia living at home who have wandering and safety risks

Eleanor Curnow^{*}, Robert Rush, Sylwia Gorska and Kirsty Forsyth

Abstract

Background: Assistive Technology for people with dementia living at home is not meeting their care needs. Reasons for this may be due to limited understanding of variation in multiple characteristics of people with dementia including their safety and wandering risks, and how these affect their assistive technology requirements. This study therefore aimed to explore the possibility of grouping people with dementia according to data describing multiple person characteristics. Then to investigate the relationships between these groupings and installed Assistive Technology interventions.

Methods: Partitioning Around Medoids cluster analysis was used to determine participant groupings based upon secondary data which described the person characteristics of 451 people with dementia with Assistive Technology needs. Relationships between installed Assistive Technology and participant groupings were then examined.

Results: Two robust clustering solutions were identified within the person characteristics data. Relationships between the clustering solutions and installed Assistive Technology data indicate the utility of this method for exploring the impact of multiple characteristics on Assistive technology installations. Living situation and caregiver support influence installation of assistive technology more strongly than level of risk or cognitive impairment. People with dementia living alone received different AT from those living with others.

Conclusions: Results suggest that caregiver support and the living situation of the person with dementia influence the type and frequency of installed Assistive Technology. Reasons for this include the needs of the caregiver themselves, the caregiver view of the participants' needs, caregiver response to alerts, and the caregiver contribution to the assistive technology assessment and selection process. Selection processes should be refined to account for the needs and views of both caregivers and people with dementia. This will require additional assessor training, and the development of validated assessments for people with dementia who have additional impairments. Policies should support the development of services which provide a wider range of AT to facilitate interventions which are focused on the needs of the person with dementia.

Keywords: Living situation, Caregiver support, Secondary data analysis, Living alone

Background

Safety and wandering risks are associated with adverse outcomes for people with dementia [1], and are identified as particular areas of concern for people with dementia and their caregivers [2, 3]. Wandering has been identified as the third biggest cause of accidental

*Correspondence: ecurnow@qmu.ac.uk School of Health Sciences, Queen Margaret University, Edinburgh EH21 6UU, UK



© The Author(s) 2021, corrected publication 2021. **Open Access** This article is licensed under a Creative Commons Attribution 4.0 International License, which permits use, sharing, adaptation, distribution and reproduction in any medium or format, as long as you give appropriate credit to the original author(s) and the source, provide a link to the Creative Commons licence, and indicate if changes were made. The images or other third party material in this article are included in the article's Creative Commons licence, unless indicated otherwise in a credit line to the material. If material is not included in the article's Creative Commons licence and your intended use is not permitted by statutory regulation or exceeds the permitted use, you will need to obtain permission directly from the copyright holder. To view a copy of this licence, visit http://creativecommons.org/licenses/by/4.0/. The Creative Commons Public Domain Dedication waiver (http://creativecommons.org/publicdomain/zero/1.0/) applies to the data made available in this article, unless otherwise stated in a credit line to the data. injury for people with dementia [1]. Falls-related fractures [4], anxiety or caregiver impact, nursing home admission, alongside the resources used whilst searching for missing persons with dementia are viewed as major adverse outcomes associated with wandering [5, 6].

Assistive technology (AT) has been proposed as an intervention which can reduce the risk of adverse outcomes related to safety and wandering, by meeting the needs of people with dementia. However, there is an acknowledged gap between required care and the AT services provided for people with dementia [7], and evidence for their effectiveness remains inconsistent [8]. The reasons for this are unclear but perhaps include incomplete awareness of differences in the requirements of people with dementia in the real world [9], insufficient assessment of their circumstances [10, 11], and limited availability of AT interventions [12, 13].

Variations of the model of healthcare utilisation indicate that many characteristics have an impact upon health service use [14-16]. Characteristics associated with the acceptance of AT include positive perceptions of the technology, level of anxiety, perceived benefit, choice, level of cognitive impairment, gender, living situation and social support [17-19]. However, the relative importance of each characteristic, their impact, together with the heterogeneity of user requirements and other person characteristics restricts understanding of their relationship to AT interventions [20-23]. Research into the effects of multiple variables on the provision of AT is scarce [20]. Need factors have traditionally been viewed as the most immediate cause of health service use [24]. However, predisposing characteristics including the relationship between the person with dementia and their caregiver are important predictors of health care utilisation [16]. Additionally, enabling resources such as caregiver support can facilitate or inhibit the use of healthcare services [25].

Unmet needs and risks are strongly associated with adverse outcomes [1, 26], and wandering and safety risks have been identified as primary concerns for caregivers of people with dementia [2, 3]. As there is evidence that these risks can be modified, this study will focus upon AT installed to reduce risks in these areas [1].

In order to provide people with dementia with effective, client centred AT interventions service providers must understand patterns of need for people with dementia and how these relate to specific AT interventions [20, 27, 28]. Hence, there is a need to explore the relationship between multiple variables and AT use.

This research aims to investigate patterns in person characteristics of people with dementia living at home, specifically: wandering and safety risks; Mini Mental State Examination scores (MMSE) [29]; living situation; caregiver support; and how these relate to installed AT.

Methods

This study used secondary analysis of data collected from the ATTILA RCT investigating the impact of AT on institutionalisation for people with dementia living at home in 11 Council with Adult Social Service Responsibilities (CASSR) areas across England [30].

Population characteristics

Three categories of population characteristics have been shown to have an impact upon healthcare utilisation namely predisposing, enabling and need categories [15]. These data included participant risk of wandering and safety which were categorised by a health or social care professional as part of the primary RCT study according to information elicited during the needs assessment. The RCT research practitioners based this categorisation on the following guidance provided by the trial manager; "in general, if there have been no or very few relevant incidents, the risk will be rated low, if they have occurred occasionally the risk will be rated moderate, and if there are frequent or very serious incidents, the risk will be high". Level of caregiver support was categorised according to the number of times the caregiver was present; (1) live-in caregiver, (2) caregiver visits at least once / day, or (3) caregiver visits less than once/ day. Living situation was categorised as (1) living with spouse/ partner, (2) living alone or (3) Other. All participants categorised as "other" were living with another person who was not their spouse or partner, generally another relative.

RCT Practitioners, with health or social care profession backgrounds, administered the MMSE with participants at baseline. MMSE was scored on a scale which ranged from 0 to 30, where 30 indicates no dementia; scores of 26-29 indicate questionable dementia; 21-25 indicates mild dementia; 11-20 suggests moderate dementia and a score of 0-10 indicates severe dementia [31]. MMSE [29] is commonly considered during the diagnostic procedure for dementia, and meta-analysis indicates it is 85% accurate in identifying people with dementia [32]. It is a useful tool in severe conditions, but results should be considered alongside other contextual information [32]. Other tools such as Mini-cog [33] and Montreal Cognitive Assessment (MoCA) [34] appear more sensitive in detecting mild cognitive impairment (MCI) [35, 36], and may be less influenced by the level of education of the participant [37].

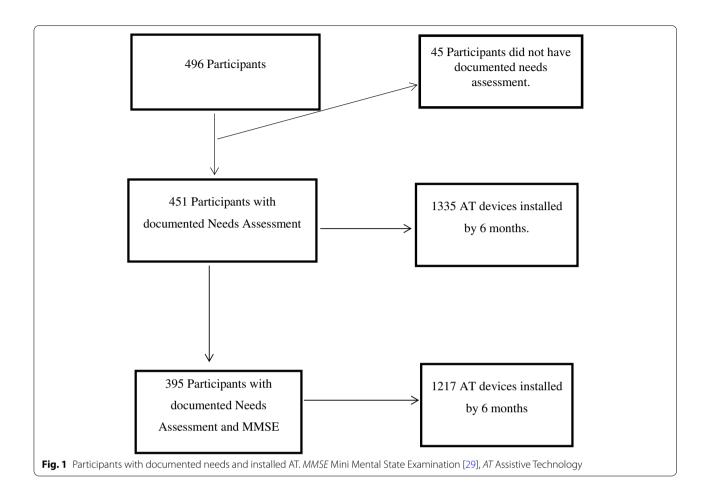
Assessment of need was conducted in line with normal CASSR practice to determine level of need and required AT services. AT considered in this study was installed according to routine practice, within six months of recruitment. Two practitioners on the primary RCT, with experience in dementia care and AT, collaboratively classified each item of installed AT, according to the list of installed AT categories provided in Table 1 [38]. The installation of AT reflects normal CASSR practice and was not funded, assessed or installed by the RCT [30].

Methodology

To identify groups of people with dementia who have similar AT needs this study employed cluster analysis.

This technique is essentially concerned with discovering intrinsic discrete groups within data [39–41]. Reduction of a heterogeneous sample into a number of more homogeneous groups provides a means to organise large quantities of information and facilitates consideration of multiple characteristics [42]. A Partitioning Around Medoids (PAM) algorithm for clustering data was employed due to its toleration of Gower distance to measure dissimilarity [43]. Gower distance assesses partial dissimilarities and can accommodate

Basic AT	
Pendant alarm	
Non-monitored smoke detector	
Non-monitored carbon monoxide	
Key safe	
Activity monitors assessment only	
Other devices	
Reminder or prompting devices	
Date and time reminders	
Item locator devices	
Medication reminders/dispensers	
Voice recorders and memo minders	
Other reminder/prompting devices	
Devices to promote safety	
Activity monitors - on-going monitoring	
Fall detectors	
Continence management devices	
Alarm and pager units	
Flood detectors and water temperature monitor	
Gas detectors	
Monitored carbon monoxide detectors	
Monitored smoke detectors	
Monitored extreme temperature sensors	
Lighting devices	
Other safety and security devices	
Safer walking technologies	
To locate the user	
To alert the responder to movement	
Communication devices	
Intercoms	
Telephones	
Communication aids	
Other communication devices	
Devices that support meaningful use of leisure time	
Computer aids	
Dementia friendly TV/radio/music players	
Electronic photo albums/electronic reminiscence aids	
Electronic games	
Other devices -support meaningful use of leisure time	



mixed data types [44]. The number of clusters was determined through examination of the silhouette coefficient [45]. Observations with large silhouette width (almost 1) can be considered well clustered. Silhouette width was used as a means to evaluate the clustering solution relative to other possible clustering solutions and facilitated the selection of the most robust solution.

Utility of the clustering solutions was tested through exploration of their relationship with installed AT. Installed AT data was stratified according to each of the clustering solutions in turn. The wandering cluster solution included data describing caregiver support, living situation, MMSE and level of risk of wandering of the participants. Similarly, the safety cluster solution included data describing caregiver support, living situation, MMSE and level of safety risk of the participants. Installed AT data was also stratified according to wandering risk, and safety risk for comparison purposes. Where data was available the strength of these associations between installed AT and level of wandering, safety risk and clustering solutions were tested using Chi square analyses [46]. These analyses were conducted using R Studio Software [47, 48], and the Cluster package [49].

Ethics

Approval for this secondary data analysis study was obtained from Queen Margaret University Ethics Committee.

Results

The dataset contained anonymised information on 451 participants with dementia or suspected dementia living at home in England who had a documented needs assessment available for analysis (Fig. 1). Fifty-six participants did not have documented MMSE scores for unspecified reasons (Table 2) and were excluded from the analysis. These excluded participants were more likely to have high risk of wandering and high safety risk when compared with the remaining population. The relationship between MMSE and wandering or safety risk were not significant although participants with low risk of wandering had higher MMSE scores (M=19.05 (SD=6.1)) than participants with high risk of wandering (M=14.35 (SD=7.1)). Similarly, participants with low safety risk had

Table 2 Population with and without mini mental state

 examination score

	With MM	nout SE	With MMSE		
	n	%	n	%	
Gender = Female	35	62.5	229	57.97	
Living situation					
Living alone	21	37.5	182	46.1	
Living with spouse/partner	21	37.5	160	40.5	
Other	14	25.0	53	13.4	
Caregiver support					
Caregiver visits at least once per day	16	28.6	95	24.1	
Caregiver visits less than once per day	11	19.6	107	27.1	
Live-in caregiver	29	51.8	193	48.9	
Risk of wandering					
Low	35	62.5	293	74.2	
Moderate	14	25.0	76	19.2	
High	7	12.5	26	6.6	
Safety risk					
Low	19	33.9	211	53.4	
Moderate	28	50.0	158	40.0	
High	9	16.1	26	6.6	

Note. N = 451, MMSE Mini Mental State Examination [29], M Mean, SD Standard Deviation

higher MMSE score (M=18.35 (SD=6.66)) than participants with high safety risk (M=16.15 (SD=8.35)). This indicates that participants with reduced MMSE scores experience higher levels of wandering and safety risks.

Overall, 1335 AT devices were installed during the 6-month period after baseline. Participants with MMSE scores (n=395) included within this analysis, had 1217 AT devices installed during this period (Fig. 1).

Clustering solutions including both safety and wandering risk data together with caregiver support, living situation and MMSE score had an average silhouette width below 0.5 indicating that these structures were not robust. Therefore, two separate clustering solutions were developed based on the following data variables: Risk of Wandering or Safety Risk, Caregiver Support, Living Situation and MMSE score. These will now be described in turn.

Table 3 provides a summary of the characteristics of the participants included in each of the three clusters based upon caregiver support, MMSE, living situation and risk of wandering data. Clusters were named to reflect dominant characteristics of participants within that cluster [41]: (1) "Living with Spouse/ Partner", (2) "Living with Other" and (3) "Living alone".

Six participants included in this third cluster exhibited negative silhouette width [45] (Fig. 2). These participants were unusual within this dataset as they lived with spouse or partner or other yet did not have a live-in caregiver. Due to their small number it was not possible to draw conclusions regarding the Assistive Technology installations for these participants. This clustering solution had an average silhouette width of 0.63 indicating that a reasonable structure has been found [50]. Medoids or exemplars are also presented for each cluster.

Table 4 provides a summary of the characteristics of the participants based upon caregiver support, MMSE, living situation and safety risk data. Clusters were named (1) "Live with Someone", and (2) "Live-out Caregiver" to reflect characteristics of their participants [41].

All participants had positive silhouette widths in this solution (Fig. 3). This average silhouette width of 0.59 indicates that a reasonable structure has been identified [50]. Again, medoids are presented for each cluster.

Associations between the clusters and categories of installed AT are presented in Table 5, together with associations identified between installed AT and risk of wandering or safety risk.

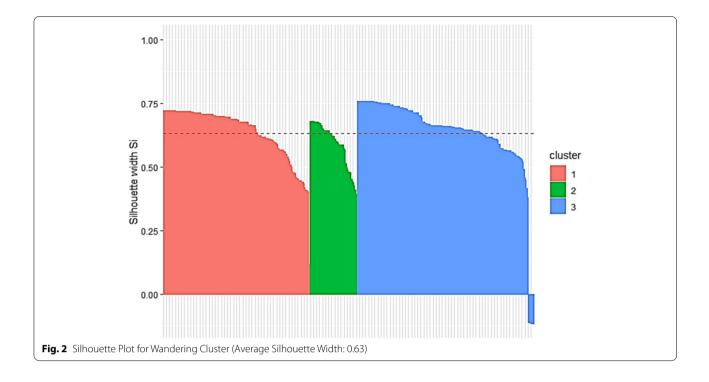
Risk of wandering was associated with installation of safer walking technologies to alert a responder of movement χ^2 (2, N=451) =40.40, p<.001), safer walking technologies to locate the user χ^2 (2, *N*=451) = 39.04, *p*<.001, medication reminders and dispensers χ^2 (2, N=451) =13.18, p=.001, telephones χ^2 (2, N=451) =13.51, p=.001, intercoms χ^2 (2, N=451) =27.90, p<.001, pendant alarms χ^2 (2, N=451) =7.79, p=.02 and activity monitors for ongoing monitoring χ^2 (2, N=451) =15.78, p<.001) (Table 5). Pendant alarms and medication reminders and dispensers were most frequently installed for participants with low risk of wandering. Activity Monitors for Ongoing Monitoring and Safer walking technologies to locate the user were most frequently installed for participants with moderate risk of wandering. Intercoms, Telephones and Safer Walking Technologies to alert a Responder of Movement were most frequently installed for participants with high risk of wandering.

Safety risk was associated with installation of safer walking technologies to locate the user χ^2 (2, *N*=451) =13.41, *p*=.001 most frequently installed for people with low safety risk; and fall detectors χ^2 (2, *N*= 451) =68.62, *p*<.001 which were most frequently installed for people with high safety risk.

The wandering cluster solution was associated with installation of fall detectors χ^2 (1, *N*=395) =6.94, *p*=.03, safer walking technologies to alert a responder of movement χ^2 (2, *N*=395) =7.33, *p*=.02 and medication reminders and dispensers χ^2 (2, *N*=395) =15.91, *p*<.001.

The safety cluster solution was associated with safer walking technologies to alert a responder of movement χ^2 (1, *N*=395) =19.67, *p*<.001 and safer walking technologies to locate the user χ^2 (1, *N*=395) =21.96, *p*<.001. Both

Cluster	Caregiver support			MMSE		Living situation			Risk of wandering	dering	
		۲	%				۲	%		5	%
1. Living with Spouse/ Partner ($n = 156$)	Live-in caregiver: Caregiver visits at least once per day: Caregiver visits less than once per day:	147	94.2 5.1 0.6	Min: 1 st Qu.: Median: <i>M</i> : Max: Max:	0.0 13.0 17.6 24.0 28.0	Living alone: Living with Spouse/ Partner: Other:	0 156 0	0 1 00	Low: Moderate: High:	112 34 10	71.8 21.8 6.4
2. Living with Other ($n = 51$)	Live-in caregiver: Caregiver visits at least once per day: Caregiver visits less than once per day:	4 4 -	90.2 7.84 1.78	Min: 1 st Qu.: Median: <i>M</i> : 3 rd Qu.: Max:	0.0 14.5 18.0 24.0 29.0	Living alone: Living with Spouse/ Partner: Other:	51	0 0 100	Low: Moderate: High:	36 5	70.6 19.6 9.8
3. Living Alone ($n = 188$)	Live-in caregiver: Caregiver visits at least once per day: Caregiver visits less than once per day:	0 83 105	0 55.8	Min 1 st Qu. Median 3 rd Qu. Max	0.0 15.0 18.8 23.0 28.0	Living alone: Living with Spouse/ Partner: Other:	2 4 1 8 2	96.8 2.1 1.1	Low: Moderate: High:	145 32 11	77.1 17.0 9.0
Medoids for Wandering Clusters											
1. Living with Spouse/ Partner	Live-in caregiver				19	Living with spouse/partner			Low		
2. Living with Other	Live-in caregiver				18	Other			Low		
3. Living Alone	Caregiver visits less than once per day				20	Living alone			Low		



types of safer walking technologies were most frequently installed for participants "living with someone". Monitored smoke detectors χ^2 (1, *N*=395) =7.58, *p*=.006 and pendant alarms χ^2 (1, *N*=395) = 10.42, *p*=.001) were also associated with the safety cluster solution and were most frequently installed for participants in the "live out caregiver" cluster.

Discussion

This study has developed understanding of the interaction of heterogeneous person characteristics including predisposing characteristics, needs and enabling resources, and their impact upon installed AT interventions in current practice. Results demonstrate that robust clusters created from data describing the characteristics of people with dementia can provide a basis for the exploration of the impact of multiple factors upon AT installations for this population. Subsequently this study validated these cluster solutions through demonstration of their applicability to data describing AT installed for people with dementia living at home.

Cluster analyses appear to have grouped people with dementia according to their caregiver support and living situation, although MMSE and risk of wandering or safety risk were also considered. Subsequent analysis of the relationship between the cluster solutions and installed AT illustrated differences in patterns of AT installation in regard to safety and wandering risk indicating that these are associated with contrasting areas of concern. AT provided to mitigate safety risk suggests consideration of mobility issues, including falls. Whereas, installed AT associated with level of wandering risk is more varied perhaps because of a wider area of interest. Associations between installed AT and clustering solutions in this study indicate that the relationship between the person with dementia and their caregiver or support network may also influence AT provision in a number of ways. These include that; (1) AT is provided to meet the needs of the caregiver; (2) input from the caregiver is required to obtain, maintain or monitor AT; and/ or (3) the caregiver provides a different view of the needs of the person with dementia resulting in a change in AT provision. These will now be discussed in turn.

Installation of safer walking technologies to alert a responder of movement were associated with the "living with spouse/ partner", or the "live with someone" clusters. Additionally, installation of safer walking technologies to locate the user was associated with the "live with someone" cluster. This type of AT may be used by caregivers to track people with dementia who are perceived to have lower risk of becoming lost and as a back up to caregiver support [51]. However, as GPS technologies are generally used to back-up other forms of support and rarely facilitate independent walking for the person with dementia [51], results indicate that AT provision may be influenced by the needs of caregivers, such as fear of losing the person with dementia, to improve quality of life, and reduce stress [52].

Cluster	Caregiver support			MMSE		Living situation			Safety risk		
		5	%				<u>ح</u>	%		5	%
1. Live with someone ($n = 208$)	Live-in Caregiver: Caregiver visits at least once per day: Caregiver visits less than once per day:	193 3 3	92.79 5.77 1.44	Min.: 1 st Qu.: Median: <i>M</i> : 3 rd Qu.: Max.:	0.00 14.00 18.00 24.00 29.00	Living alone: Living with spouse/ partner: Other:	0 158 50	0.0 75.96 24.04	Low: Moderate: High:	121 70 17	58.17 33.65 8.17
2. Live out caregiver ($n = 187$)	Live-in Caregiver: Caregiver visits at least once per day: Caregiver visits less than once per day:	0 83 104	0.0 44.38 55.61	Min.: 1 st Qu.: Median: <i>M</i> : 3 rd Qu.: Max.:	0.00 15.00 20.00 18.72 23.00 28.00	Living alone: Living with spouse/ partner: Other:	182 3	97.33 1.07 1.60	Low: Moderate: High:	06 88 0 88 0	48.13 47.06 4.81
Medoids for safety clusters											
1. Live with someone	Live-in Caregiver			18		Living with spouse/ partner			Low		
2. Live out caregiver	Caregiver visits less than once per day			20		Living alone			Moderate		
Note. $N = 395$, PAM Partitioning Around Medoids, MMSE Mini Menta	ind Medoids, MMSE Mini Mental State Examination [29], Min Minimum, Qu Quarter, M Mean, Max Maximum	tion [29],	<i>Min</i> Minim	um, Q <i>u</i> Quarte	, <i>M</i> Mean,	<i>Max</i> Maximum					

for safety clusters
(PAM) summary for saf
medoids
Partitioning around medoids
Table 4

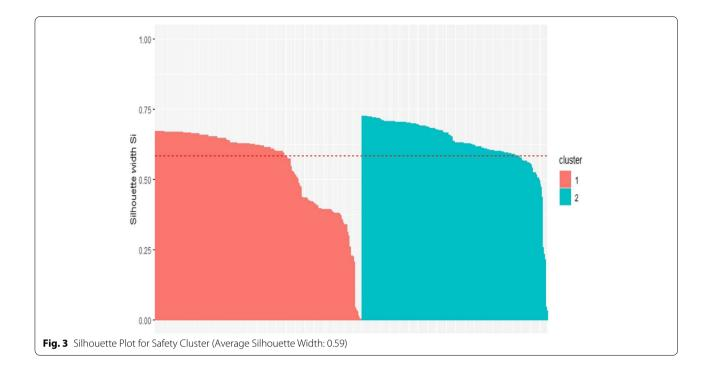


 Table 5
 Associations with installed assistive technology

Risk	Low			Moderate			High		
		X ²	p		X ²	p		X ²	p
Wandering (N = 451)	Medication Remind- ers and Dispensers Pendant Alarms	13.18 7.79	.001** .02**	Activity Monitors for Ongoing Monitoring Safer Walking Tech- nologies to Locate the User	15.78 39.04	<.001*** <.001***	Intercoms Safer Walking Technologies to alert a Responder of Move- ment Telephones	27.90 40.40 13.51	<.001*** <.001*** .001**
Safety (N=451)	Safer Walking Tech- nologies to Locate the User	13.41	.001**	NA			Fall Detectors	68.62	<.001***
Wandering cluster (N=395)	Living with Spouse/	partner		Living with Other			Living Alone		
	Fall Detectors Safer Walking Technologies to alert a responder of move- ment	6.94 7.33	.03* .02*	Medication Remind- ers and Dispensers	15.91	<.001***			
Safety cluster (N=395)	Live with Someone			Live Out Caregiver					
	Safer Walking Technologies to alert a Responder of Move- ment Safer Walking Tech- nologies to Locate the User	19.67 21.96	<.001*** <.001***	Monitored Smoke Detectors Pendant Alarms	7.58 10.42	.006** .001**			

Note. AT Assistive Technology, NA Not available, * p < .05, ** p < .01, *** p < .001, associations are presented under group which most frequently received this category of AT

This confirms previous studies indicating a reduction in caregiver anxiety following the installation of AT [52, 53]. Safety is a known concern for caregivers even when the person with dementia is unable to leave the home [51], and often leads to restrictions being placed upon the independent activity of the participant. Caregivers prioritise the safety of the person with dementia even above their autonomy or privacy [54]. If safer walking technologies are primarily installed to alleviate caregiver anxiety, this explains why this type of AT was less likely to be provided for people with dementia living alone. Caregiver anxiety is associated with the institutionalisation of the person with dementia; hence caregiver stress reduction has direct benefit for them and may be the reason for their acceptance of AT which restricts their autonomy [14]. This may not be the case for people with dementia living alone. AT providers are therefore required to balance the needs and rights of people with dementia, whilst also considering the needs of the caregiver [55].

Participants living with others were more likely to receive installations of fall detectors, safer walking technologies to alert a responder of movement and safer walking technologies to locate the user. Whereas, participants living alone received more basic AT items such as monitored smoke detectors, and carbon monoxide detectors. Reasons for these differences are unclear but in addition to the absence of caregivers' concerns, may include there being no-one to adapt, monitor or respond to AT on their behalf [56]. Caregivers who live with the person with dementia are likely to be able to respond more quickly to alerts than monitoring centres. As, wandering incidents may occur frequently, they can require high levels of response which are unavailable from formal response teams. Familiar caregivers will also have more understanding of the particular requirements of the person with dementia [57].

Further, caregivers and co-residents may influence the assessment process, and therefore the AT installed for people living with others. Decisions to use tracking technologies have been shown to be informed by the caregivers' personal assessment of the safety of the participant [51]. Additionally, caregivers report higher levels of need than people with dementia report themselves [27]. Results indicate a focus on the priorities of caregivers rather than people with dementia. People with dementia identify daily activities and socialising as their priority [58]. Focussing on activities which increase participation can increase wellbeing, and reduce anxiety related behaviour such as wandering [28].

In such incidences, people with dementia living with others are more likely to have a caregiver who is able to provide an overview of their needs and abilities on their behalf [59, 60].

Results of this study indicate that there are factors other than safety or wandering risk, which can affect installation of AT. Factors which may not be considered during the AT needs assessment include the impact of caregiver needs, the caregiver's view of the person with dementia's needs or the support received from informal caregivers. This may reflect limitations in the skills and knowledge of staff conducting the assessment of need [3, 60]. People living alone are less likely to be diagnosed with dementia, and clinicians often struggle to identify their needs [59, 60]. Additionally, people with more severe impairment often have less documented assessment than people with milder cognitive impairment [10]. People with moderate to severe dementia may have difficulty understanding questions in assessment tools [61]. Poor vision and hearing, deficient schooling and consequences of stroke or tremor may also make the completion of assessments difficult [62]. Overall, this suggests that needs which are perhaps considered difficult to assess or cannot be directly observed such as psychological needs often remain unassessed [10]. People with dementia living with others may be more likely to have a caregiver who can provide an overview of their needs and abilities. Whereas, the reduced level of understanding of the needs of particular groups such as people with dementia living alone, results in them being less likely to receive services, despite being identified as a high-risk group [63]. In order to account for the AT needs of people at all stages of dementia there is a requirement for the development of skilled assessors, validated assessment tools and alternative methods of assessment. Further, these groups are also less likely to be included in research which would advance understanding of their intervention requirements [59].

As caregivers have been identified as key actors in ensuring the safety of people with dementia [64], it is important to consider their views during the assessment of the person with dementia. Caregivers often monitor and maintain AT on behalf of the person with dementia. Additionally, AT is often provided for the reassurance and support of caregivers [65]. It is therefore, difficult to distinguish between the needs of people with dementia and their caregivers as these are interwoven in a complex manner due to multiple interdependencies between these groups [16]. Consideration of the views, needs and capabilities of the person with dementia and their caregiver or people they live with, during the assessment process will provide a target for the tailoring of interventions and increase the ability to meet needs.

This study indicates limitations in the needs assessment of people with dementia, particularly those with moderate or severe impairment. There is a requirement to develop validated assessment tools which consider the needs of people with more severe dementia, or who also experience communication difficulties [60]. Additional training in the assessment of people with dementia should be available to clinicians working in this field to facilitate the development of expertise. Results also indicate assessors have limited understanding of the relationship between personal characteristics and AT [2], which may be due to organisational policy, or limitations of time, support, training, knowledge and resources [66]. Additionally, a supply led allocation process or preoccupation with risk generated interventions restricts choice and may increase distress [10, 67]. Policies, staff training and resources should be reviewed to ensure that they support person centred care. Assessment should focus on the individuality of the person with dementia and their circumstances, thereby increasing the acceptability of person centred rather than supply led AT interventions [10]. Stakeholders will need to ensure access to sufficient AT resources to enable the installation of appropriate AT to meet identified needs [10].

Limitations

Limitations of this study include the low number of participants with moderate to severe dementia, high safety risk or high wandering risk. This restricts the transferability or generalisability of results, and further research is required to validate results for these populations [68]. Safety risk and wandering risk and AT were categorised according to non-validated criteria. The reliability and validity of these instruments is therefore uncertain and restricts comparisons of these results with further research [69]. MMSE does not always accurately discriminate between the stages of dementia [25]. Limited sample numbers also meant it was not possible to further validate the cluster analysis solutions on additional data [70].

Summary

This study has explored the impact of multiple factors upon AT installed for people with dementia living at home and provides validation of the use of partitioning around medoids cluster analysis as a method within this field. Results indicate that installation of AT for people with dementia living at home is influenced not only by their level of safety or wandering risk, but also by the level of caregiver support they receive and their living situation. There are a number of changes required to facilitate dementia friendly person-centred care. Policies should support assessment which considers the needs of the person with dementia, their caregivers and other members of their social network before installing AT. In order to improve effectiveness of AT interventions for people with dementia living at home there is a requirement for educators and professional bodies to advance assessment practice through mentorship and training. Assessors require to develop validated comprehensive assessment tools which account for different circumstances and impairments often experienced within this population, and which consider a wide range of care needs including psychological and social needs. There is also a requirement for assessment tools to direct assessors towards appropriate interventions [71], through evaluation of a wide range of needs experienced both by the person with dementia and members of their support network. There is a requirement for a wider range of AT to be available for installation in order to meet the individual needs of people with dementia and their caregivers.

Abbreviations

AT: Assistive Technology/ Assistive Technologies; CASSR: Council with Adult Social Service Responsibilities; GPS: Global Positioning System; MMSE: Mini Mental State Examination; PAM: Partitioning Around Medoids; RCT: Randomised Controlled Trial.

Acknowledgements

The authors wish to acknowledge the Attila RCT management group for granting permission to access the dataset on which this study was based.

Authors' contributions

EC, RR and KF made substantial contributions to the conception of the study. EC, SG, RR and KF contributed to the design of the work. EC, RR and KF were responsible for the acquisition, analysis and interpretation of data, EC and SG drafted the manuscript, all authors were involved in critical revision of the manuscript. All authors read and approved the manuscript submitted. All authors agree both to be personally accountable for their own contributions and to ensure that questions related to the accuracy or integrity of any part of the work are appropriately investigated, resolved and the resolution documented in the literature.

Authors' information

Not applicable.

Funding

Not applicable

Availability of data and materials

The dataset analysed during this study is available from robert.howard@ucl.ac. uk on request.

Declarations

Ethics approval and consent to participate

This secondary data study received ethical approval from Queen Margaret University Ethics committee.

Consent for publication

Not applicable

Competing interests

The authors declare that they have no competing interests.

Received: 9 October 2020 Accepted: 12 October 2021 Published online: 30 October 2021

- References
- Douglas A, Letts L, Richardson J. A systematic review of accidental injury from fire, wandering and medication self-administration errors for older adults with and without dementia. Arch Gerontol Geriatr. 2011;52:e1–e10.
- Jarvis F, Clemson LM, Mackenzie L. Technology for dementia: attitudes and practices of occupational therapists in providing assistive technology for way finding. Disabil Rehabil Assist Technol. 2017;12(4):373–7.
- Collins ME. Occupational therapists' experience with assistive technology in provision of service to clients with Alzheimer's disease and related dementias. Phys Occup Ther Geriatr. 2018;36(2-3):179–88.
- Buchner DM, Larson EB. Falls and fractures in patients with Alzheimertype dementia. JAMA. 1987;257:1492–5.
- Rowe M, Houston A, Molinari V, Bulat T, Bowen ME, Spring H, et al. The concept of missing incidents in persons with dementia. Healthcare. 2015;3:1121–32.
- Rowe MA, Hyochol A, Benito AP, Stone H, Wilson A, Kairalla J. Injuries and unattended home exits in persons with dementia: a 12-month prospective study. Current topics in management. Am J Alzheimers Dis Other Dement. 2010;25(1):27–31.
- World Health Organization. Global action plan on the public health response to dementia 2017-2025. 2017.
- Kenigsberg PA, Aquino JP, Bremond F, Charras K, Dening T, Droes RM, et al. Assistive technologies to address capabilities of people with dementia: from research to practice. Dementia. 2017;18(4):1568–95.
- Farmer C, Fenu E, O'Flynn N, Guthrie B. Clinical assessment and management of multimorbidity: summary of NICE guidelines. BMJ. 2016;354:i4843.
- Hansen A, Hauge S, Helleso R, Bergland A. Purchasers' deliberations on psychosocial needs within the process of allocating healthcare services for older home-dwelling persons with dementia: a qualitative study. BMC Health Serv Res. 2018;18:746–56.
- Amjad H, Roth DL, Samus QM, Yasar S, Wolff JL. Potentially unsafe activities and living conditions of older adults with dementia. J Am Geriatr Soc. 2016;64(6):1223–32.
- Newton L, Dickinson C, Gibson G, Brittain K, Robinson L. Exploring the views of GPs, people with dementia and their carers on assistive technology: a qualitative study. BMJ Open. 2016;6:1–7.
- Woolham J, Gibson G, Clarke P. Assistive technology: telecare and dementia: some implications of current policies and guidance. Res Policy Plan. 2006;24(3):149–64.
- Luppa M, Luck T, Brahler E, Konig H, Riedel-Heller S. Prediction of institutionalisation in dementia: a systematic review. Dement Geriatr Cogn Disord. 2008;26:65–78.
- Phillips KA, Morrison KR, Andersen R, Aday LA. Understanding the context of healthcare utilization: Assessing environmental and providerrelated variables in the behavioral model of utilization. Health Serv Res. 1998;33(3):571–96.
- Toseland RW, McCallion P, Gerber T, Banks S. Predictors of health and human services use by persons with dementia and their family caregivers. Soc Sci Med. 2002;55(7):1255–66.
- Wielandt T, McKenna K, Tooth L, Strong J. Factors that predict the postdischarge use of recommended assistive technology (AT). Disabil Rehabil Assist Technol. 2006;1(1-2):29–40.
- Boger J, Quraishi M, Turcotte N, Dunal L. The identification of assistive technologies being used to support the daily occupations of community-dwelling older adults with dementia: a cross-sectional pilot study. Disabil Rehabil Assist Technol. 2014;9(1):17–30.
- O'Neill SA, McClean SI, Donnelly MD, Nugent CD, Galway L, Cleland I, et al. Development of a technology adoption and usage prediction tool for assistive technology for people with dementia. Interact Comput. 2014;26(2):169–76.
- Fleming R, Sum S. Empirical studies on the effectiveness of assistive technology in the care of people with dementia: a systematic review. J Assist Technol. 2014;8(1):14–34.
- 21. Greenhalgh T, Shaw S, Wherton J, Hughes G, Lynch J, A'Court C, et al. SCALS: a fourth-generation study of assisted living technologies in

- Raivio MM, Laakkonen ML, Pitkala KH. Alzheimer's patients' spouses critiques of the support services. ISRN Nurs. 2011;2011:943059.
- Rothera I, Jones R, Harwood R, Avery A, Waite J. Health status and assessed need for a cohort of older people admitted to nursing and residential homes. Age Ageing. 2003;32(3):303–9.
- 24. Andersen RM. Revisiting the behavioral model and access to medical care: does it matter? J Health Soc Behav. 1995;36(1):1–10.
- de Klerk MMY, Huijsman R, McDonnell J. The use of technical aids by elderly persons in the Netherlands: an application of the Andersen and Newman model. The Gerontologist. 1997;37(3):365–73.
- Brims L, Oliver K. Effectiveness of assistive technology in improving the safety of people with dementia: a systematic review and meta-analysis. Aging Ment Health. 2018;23(8):942–51.
- 27. Curnow E, Rush R, Maciver D, Gorska S, Forsyth K. Exploring the needs of people with dementia living at home reported by people with dementia and informal caregivers: a systematic review and meta-analysis. Aging Ment Health. 2019;0(0):1–11.
- Gitlin LN, Maslow K, Khillan R. National research summit on care, services and supports for Persons with Dementia and their Caregivers. Report to the National Advisory Council on Alzheimer's Research, Care and Services. 2018 27 April 2018, updated 16 May 2018.
- Folstein MF, Folstein SE, McHugh PR. "Mini Mental State" a practical method for grading the cognitive state of patients for the clinician. J Psychiatr Res. 1975;12(3):189–98.
- Leroi I, Woolham J, Gathercole R, Howard R, Dunk B, Fox C, et al. Does Telecare prolong community living in dementia? A study protocol for a pragmatic randomised controlled trial. Trials. 2013;14:349.
- Perneczky R, Wagenpfeil S, Komossa K, Grimmer T, Diehl J, Kurz A. Regular research articles: mapping scores onto stages: mini-mental state examination and clinical dementia rating. Am J Geriatr Psychiatry. 2006;14:139–44.
- 32. Creavin ST, Wisniewski S, Noel-Storr AH, Trevelyan CM, Hampton T, Rayment D, Thom VM, Nash KJE, Elhamoui H, Milligan R, Patel AS, Tsivos DV, Wing T, Phillips E, Kellman SM, Shackleton HL, Singleton GF, Neale BE, Watton ME, Cullum S. Mini-Mental State Examination (MMSE) for the detection of dementia in clinically unevaluated people aged 65 and over in community and primary care populations. Cochrane Database Syst Rev. 2016;(1):CD011145. https://doi.org/10.1002/14651858.CD011 145.pub2.
- Borson S, Scanlan J, Brush M, Vitaliano P, Dokmak A. The mini-cog: a cognitive 'vital signs' measure for dementia screening in multi-lingual elderly. Int J Geriatr Psychiatry. 2000;15(11):1021–7.
- Nasreddine ZS, Phillips NA, Bedirian V, Charbonneau S, Whitehead V, Collin I, et al. The Montreal cognitive assessment, MoCA: a brief screening tool for cognitive impairment. JAGS. 2005;53(4):695–9.
- Li X, Dai J, Zhao S, Liu W, Li H. Comparison of the value of Mini-cog and MMSE screening in the rapid identification of Chinese outpatients with mild cognitive impairment. Medicine. 2018;97(22):e10966.
- 36. Pinto TCC, Machado L, Bulgacov TM, Rodrigues-Júnior AL, Costa MLG, Ximenes RCC, et al. Is the Montreal Cognitive Assessment (MoCA) screening superior to the Mini-Mental State Examination (MMSE) in the detection of mild cognitive impairment (MCI) and Alzheimer's Disease (AD) in the elderly? Int Psychogeriatr. 2019;31(4):491–504.
- Fage BA, Chan CCH, Gill SS, Noel-Storr AH, Herrmann N, Smailagic N, Nikolaou V, Seitz DP. Mini-Cog for the diagnosis of Alzheimer's disease dementia and other dementias within a community setting. Cochrane Database Syst Rev. 2015;(2):CD010860, 1–28. https://doi.org/10.1002/ 14651858.CD010860.pub2.
- Forsyth K, Henderson C, Davis L, Singh Roy A, Dunk B, Curnow E, et al. Assessment of need and practice for assistive technology and telecare for people with dementia - the ATTILA (Assistive Technology and Telecare to maintain Independent Living at Home for people with dementia) Trial. Alzheimers Dement. 2019;5:420–30.
- 39. Everitt BS, Landau S, Leese M. Cluster analysis. London: Arnold; 2001.
- Gao X, Yang M. Understanding and enhancement of internal clustering validation indexes for categorical data. Algorithms. 2018;11(177):1–25.
- Hofstetter H, Dusseldorp E, van Empelen P, Paulussen TWGM. A primer on the use of cluster analysis or factor analysis to assess co-occurrence of risk behaviors. Prev Med. 2014;67:141–6.

- Clatworthy J, Buick D, Hankins M, Weinman J, Horne R. The user and reporting of cluster analysis in health psychology: a review. Br J Health Psychol. 2005;10:329–58.
- 43. Kaufman L, Rousseeuw PJ. Finding groups in data: an introduction in cluster analysis. New York: Wiley; 1990.
- Martin DP. Clustering mixed data types in R. 2016; Available at: www.rbloggers.com/clustering-mixed-data-types-in-r/.
- Filaire T. Clustering on mixed data type. 2018; Available at: https://towar dsdatascience.com/clustering-on-mixed-type-data-8bbd0a2569c3?gi= cad2f6350c29, 30 April 2019.
- Richardson JTE. The analysis of 2 x 2 contingency tables yet again. Stat Med. 2011;30:890.
- 47. Viechtbauer W. Conducting meta-analyses in R with the metafor package. J Stat Softw. 2010;36(3):1–48.
- 48. R Core Team. R: A language and environment for statistical computing. 2017; Available at: https://www.R-project.org/.
- Maechler M, Rousseeuw P, Struyf A, Hubert M, Hornik K, Studer M, et al. Package 'cluster': methods for cluster analysis. 2019.
- Department of Statistics University of California Berkeley. Cluster analysis. 2011; Available at: http://www.stat.berkeley.edu/~s133/Cluster2a.html.
- Bantry White E, Montgomery P, McShane R. Electronic tracking for people with dementia who get lost outside the home: a study of the experience of familial carers. Br J Occup Ther. 2010;73(4):152–9.
- Gagnon-Roy M, Bourget A, Stocco S, Courchesne AL, Kuhne N, Provencher V. Assistive technology addressing safety issues in dementia: A scoping review. Am J Occup Ther. 2017;71(5):1–10.
- Spring HJ, Rowe MA, Kelly A. Improving caregivers' well-being by using technology to manage nighttime activity in persons with dementia. Res Gerontol Nurs. 2009;2(1):39–48.
- Wood E, Ward G, Woolham J. The development of safer walking technology: a review. J Assist Technol. 2015;9(2):100–15.
- 55. O'Keeffe J. The use of assistive technology to reduce caregiver burden. Issue Brief. Research Summit on Dementia Care: Building Evidence for Service and Supports. 2017; Available at: https://aspe.hhs.gov/pdf-report/ use-assistive-technology-reduce-caregiver-burden. Accessed 21 Jun 2020.
- Gibson G, Dickinson C, Brittain K, Robinson L. Personalisation, customisation and bricolage: how people with dementia and their families make assistive technology work for them. Ageing Soc. 2018;56(11):1–18.
- Dunk B, Longman B, Newton L. GPS technologies in managing the risks associated with safer walking in people with dementia - a practical perspective. J Assist Technol. 2010;4(3):4–8.
- Dickins M, Goeman D, O'Keefe F, Iliffe S, Pond D. Understanding the conceptualisation of risk in the context of community dementia care. Soc Sci Med. 2018;208:72–9.
- Lehmann SW, Black BS, Shore A, Kasper J, Rabins PV. Living alone with dementia: lack of awareness adds to functional and cognitive vulnerabilities. Int Psychogeriatr. 2010;22(5):778–84.
- van Ooteghem K, Musselman KE, Mansfield A, Gold D, Marcil ME, Keren R, et al. Key factors for the assessment of mobility in advanced dementia: A consensus approach. Alzheimers Dement. 2019;5:409–19.
- Miranda-Castillo C, Woods B, Orrell M. The needs of people with dementia living at home from user, caregiver and professional perspectives: a cross-sectional survey. BMC Health Serv Res. 2013;13:43.
- 62. Raiha I, Isoaho R, Ojanlatva A, Viramo P, Sulkava R, Kivela S. Poor performance in the mini-mental state examination due to causes other than dementia. Scand J Prim Health Care. 2001;19:34–8.
- Tierney MC, Charles J, Naglie G, Jaglal S, Kiss A, Fisher RH. Risk factors for harm in cognitively impaired seniors who live alone: A prospective study. J Am Geriatr Soc. 2004;52(9):1435–41.
- Tudor Car L, El-Khatib M, Perneczky R, Papachristou N, Atun R, Rudan I, et al. Prioritizing problems in and solutions to homecare safety of people with dementia: supporting carers, streamlining care. BMC Geriatr. 2017;17(26):1–8.
- Neubauer NA, Lapierre N, Rios-Rincon A, Miguel-Cruz A, Rousseau J, Liu L. What do we know about technologies for dementia-related wandering? A scoping review. Can J Occup Ther. 2018;85(3):196–208.
- Sugarhood P, Wherton J, Procter R, Hinder S, Greenhalgh T. Technology as system innovation: A key informant interview study of the application of the diffusion of innovation model to telecare. Disabil Rehabil Assist Technol. 2014;9(1):79–87.

- 67. Handley M, Bunn F, Goodman C. Dementia friendly interventions to improve the care of people living with dementia admitted to hospitals: a realist review. BMJ Open. 2017;7:e015257.
- Lipworth W, Mason PH, Kerridge I, Ioannidis JPA. Ethics and epistemology in big data research. Bioeth Ing. 2017;14:489–500.
- 69. Clark-Carter D. Quantitative psychological research: the complete student's companion. 4th ed. Oxon: Routledge; 2019.
- Brock G, Pihur V, Datta S, Datta S. clValid, an R package for cluster validation. 2011, 2011:1-32.
- Schmid R, Eschen A, Rüegger-Frey B, Martin M. Instruments for comprehensive needs assessment in individuals with cognitive complaints, mild cognitive impairment or dementia: a systematic review. Int J Geriatr Psychiatry. 2012;27(4):329–41.

Publisher's Note

Springer Nature remains neutral with regard to jurisdictional claims in published maps and institutional affiliations.

Ready to submit your research? Choose BMC and benefit from:

- fast, convenient online submission
- thorough peer review by experienced researchers in your field
- rapid publication on acceptance
- support for research data, including large and complex data types
- gold Open Access which fosters wider collaboration and increased citations
- maximum visibility for your research: over 100M website views per year

At BMC, research is always in progress.

Learn more biomedcentral.com/submissions

